

22-23 Climate Survey for Campus-based Staff

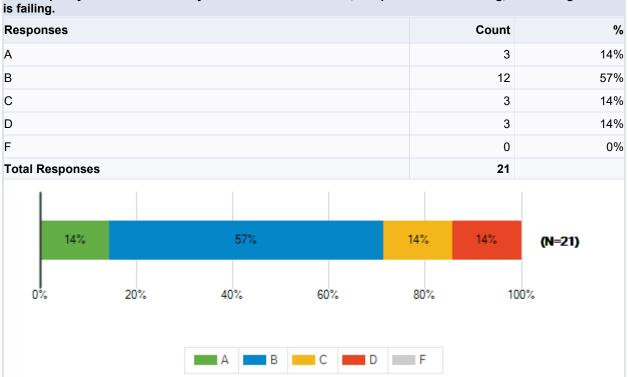
Survey Results

Travis Elementary

Lamar Consolidated ISD February 1 - 22, 2023



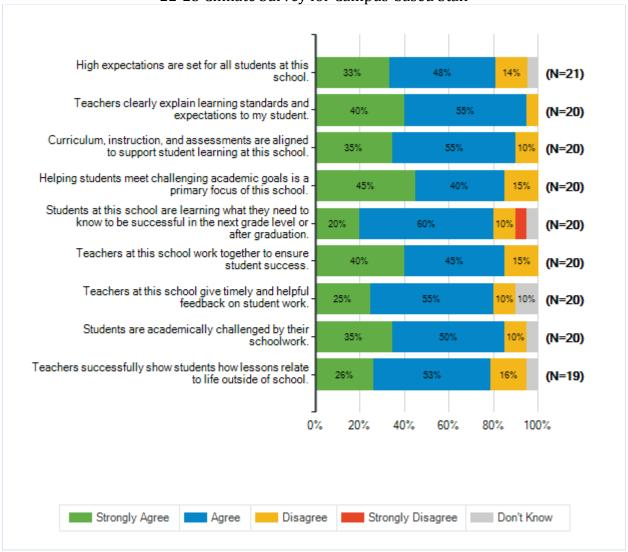
Students receive grades of A, B, C, D or F to report the quality of their work. What grade would you give the overall quality of the education at your school? On this scale, A represents outstanding, C is average and F is failing.



How strongly do you agree or disagree with each of the following statements?

Below are statements about the quality of education your students receive at this school. As you respond, please think about your experiences this school year.

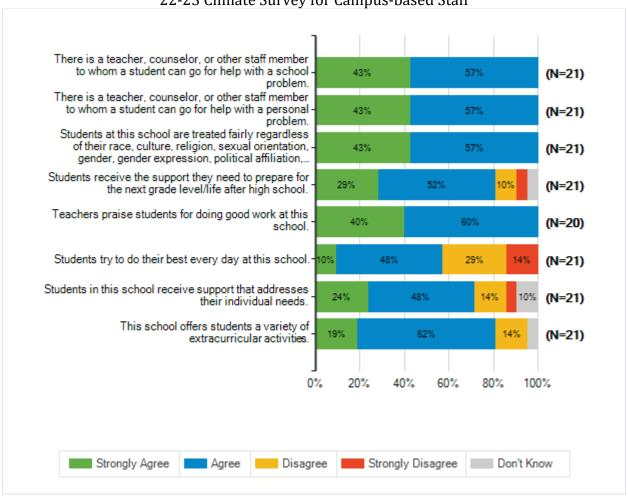
		Strongly Agree	Agree	Disagree	Strongly Disagree	Don't Know	Total Responses
	High expectations are set for	7	10	3	0	1	
(a)	High expectations are set for all students at this school.	33%	48%	14%	0%	5%	21
	Teachers clearly explain	8	11	1	0	0	
(b)	learning standards and expectations to my student.	40%	55%	5%	0%	0%	20
	Curriculum, instruction, and assessments are aligned to	7	11	2	0	0	
(c)	support student learning at this school.	35%	55%	10%	0%	0%	20
	Helping students meet	9	8	3	0	0	
(d)	challenging academic goals is a primary focus of this school.	45%	40%	15%	0%	0%	20
	Students at this school are learning what they need to know to be successful in the next grade level or after graduation.	4	12	2	1	1	
(e)		20%	60%	10%	5%	5%	20
	Teachers at this school work	8	9	3	0	0	
(f)) together to ensure student success.	40%	45%	15%	0%	0%	20
	Teachers at this school give	5	11	2	0	2	
(g)) timely and helpful feedback on student work.	25%	55%	10%	0%	10%	20
	Students are academically	7	10	2	0	1	
(h)	challenged by their schoolwork.	35%	50%	10%	0%	5%	20
	Teachers successfully show	5	10	3	0	1	
(i)		26%	53%	16%	0%	5%	19



How strongly do you agree or disagree with each of the following statements?

Below are statements about the support students receive at school. As you respond, please think about your experiences this school year.

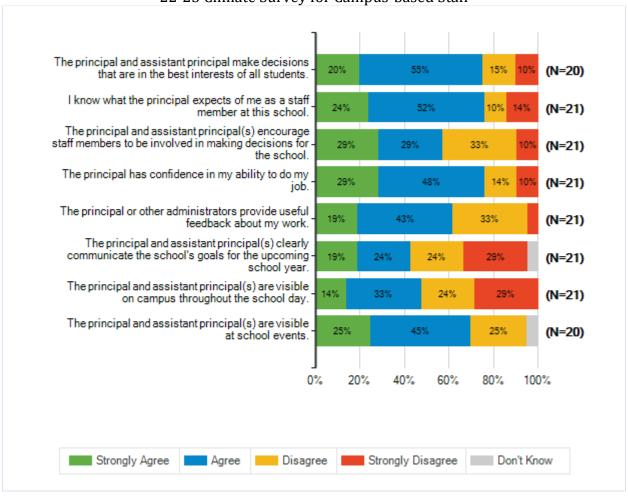
you	ir experiences this school ye	ai.					
		Strongly Agree	Agree	Disagree	Strongly Disagree	Don't Know	Total Responses
	There is a teacher, counselor, or other staff member to	9	12	0	0	0	
(a)	whom a student can go for help with a school problem.	43%	57%	0%	0%	0%	21
	There is a teacher, counselor, or other staff member to	9	12	0	0	0	
(b)	whom a student can go for help with a personal problem.	43%	57%	0%	0%	0%	21
	Students at this school are treated fairly regardless of their race, culture, religion,	9	12	0	0	0	
(c)	sexual orientation, gender, gender expression, political affiliation, physical appearance or ability.	43%	57%	0%	0%	0%	21
	Students receive the support they need to prepare for the	6	11	2	1	1	
(d)	next grade level/life after high school.	29%	52%	10%	5%	5%	21
	Teachers praise students for	8	12	0	0	0	
(e)	doing good work at this school.	40%	60%	0%	0%	0%	20
	Students try to do their best	2	10	6	3	0	
(f)	every day at this school.	10%	48%	29%	14%	0%	21
	Students in this school receive support that	5	10	3	1	2	
(g)	addresses their individual needs.	24%	48%	14%	5%	10%	21
	This school offers students a	4	13	3	0	1	
(h)	variety of extracurricular activities.	19%	62%	14%	0%	5%	21

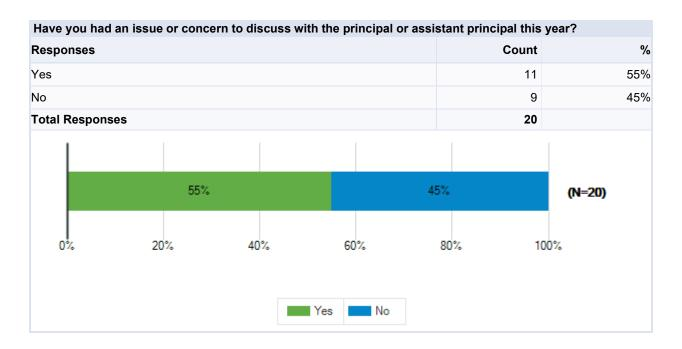


How strongly do you agree or disagree with each of the following statements?

Below are statements related to your school's leadership. As you respond, please think about your experiences this school year.

		Strongly Agree	Agree	Disagree	Strongly Disagree	Don't Know	Total Responses
	The principal and assistant principal make decisions that	4	11	3	2	0	
(a)		20%	55%	15%	10%	0%	20
	I know what the principal	5	11	2	3	0	
(b)	expects of me as a staff member at this school.	24%	52%	10%	14%	0%	21
, ,	principal(s) encourage staπ	6	6	7	2	0	
(c)	members to be involved in making decisions for the school.	29%	29%	33%	10%	0%	21
	The principal has confidence in my ability to do my job.	6	10	3	2	0	
(d)		29%	48%	14%	10%	0%	21
	The principal or other administrators provide useful feedback about my work.	4	9	7	1	0	
(e)		19%	43%	33%	5%	0%	21
	The principal and assistant principal(s) clearly	4	5	5	6	1	
(f)	communicate the school's goals for the upcoming school year.	19%	24%	24%	29%	5%	21
	The principal and assistant principal(s) are visible on	3	7	5	6	0	
(g)	campus throughout the school day.	14%	33%	24%	29%	0%	21
	The principal and assistant	5	9	5	0	1	
(h)	principal(s) are visible at school events.	25%	45%	25%	0%	5%	20





		Strongly Agree	Agree	Disagree	Strongly Disagree	Don't Know	Total Responses
	ho or sho was available to	1	7	2	1	0	
a)	he or she was available to talk to you.	9%	64%	18%	9%	0%	11
	he or she was courteous	1	4	5	1	0	
0)	and listened to your concerns.	9%	36%	45%	9%	0%	11
	he or she responded to	1	3	5	2	0	
c)	your concerns in a professional manner.	9%	27%	45%	18%	0%	11
	he or she resolved your	1	2	6	2	0	
(t	concerns.	9%	18%	55%	18%	0%	11
	he or she was court	teous and list	ened to your concerns.	% 36%	45%	9% (N=11)
			concerns.				
	he or she respon	ded to your c profession	oncerns in a onal manner.	% 27%	45%	18%	N=11)
	he or sh	e resolved yo	ur concerns9	% 18%	55%	18% (N=11)
			0%	20% 4	40% 60%	80% 100%	•

How strongly do you agree or disagree with each of the following statements? Below are statements related to family engagement. As you respond, please think about your experiences this school year. **Strongly** Strongly Total **Agree** Disagree **Don't Know** Disagree **Agree** Responses 9 0 4 I regularly communicate with (a) parents about their child's 21 33% 43% 5% 0% 19% academic achievements. 2 3 12 0 4 Parents support me when (b) addressing an academic 21 14% 10% 0% 19% 57% problem with their child. 2 3 11 0 5 Parents support me when (c) addressing a behavior 21 14% 10% 52% 0% 24% problem with their child. 4 11 0 5 Parent input about student (d) learning needs is respected 21 19% 0% 52% 5% 24% and valued at this school. 2 0 7 6 6 Parent input is used to (e) improve instruction at this 21 10% 29% 29% 0% 33% school. I regularly communicate with parents about their 33% 43% 19% (N=21)child's academic achievements. Parents support me when addressing an academic problem 57% 19% (N=21)with their child. Parents support me when addressing a behavior problem 24% (N=21)with their child. Parent input about student learning needs is respected 52% 24% (N=21)and valued at this school. Parent input is used to improve instruction at this 29% 29% 33% (N=21)school. 0% 20% 40% 60% 80% 100%

Strongly Disagree

Don't Know

Strongly Agree

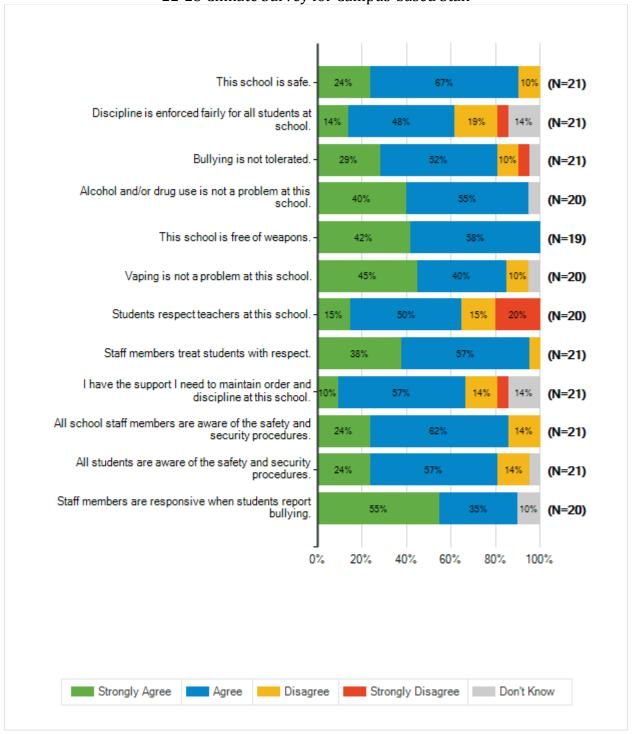
Agree

Disagree

How strongly do you agree or disagree with each of the following statements?

Below are statements related to safety and behavior. As you respond, please think about your experiences this school year.

		Strongly Agree	Agree	Disagree	Strongly Disagree	Don't Know	Total Responses
		5	14	2	0	0	
(a)	This school is safe.	24%	67%	10%	0%	0%	21
	Discipling is enforced fairly for	3	10	4	1	3	
(b)	Discipline is enforced fairly for all students at school.	14%	48%	19%	5%	14%	21
		6	11	2	1	1	
(c)	Bullying is not tolerated.	29%	52%	10%	5%	5%	21
	Alcohol and/or drug use is not	8	11	0	0	1	
(d)	Alcohol and/or drug use is not a problem at this school.	40%	55%	0%	0%	5%	20
	This school is free of	8	11	0	0	0	
(e)	weapons.	42%	58%	0%	0%	0%	19
	Vaping is not a problem at	9	8	2	0	1	
(f)	this school.	45%	40%	10%	0%	5%	20
	Students respect teachers at	3	10	3	4	0	
(g)	this school.	15%	50%	15%	20%	0%	20
	Staff members treat students	8	12	1	0	0	
(h)	with respect.	38%	57%	5%	0%	0%	21
	I have the support I need to	2	12	3	1	3	
(i)	maintain order and discipline at this school.	10%	57%	14%	5%	14%	21
	All school staff members are	5	13	3	0	0	
(j)	aware of the safety and security procedures.	24%	62%	14%	0%	0%	21
	All students are aware of the	5	12	3	0	1	
(k)	safety and security procedures.	24%	57%	14%	0%	5%	21
	Staff members are	11	7	0	0	2	
(I)	responsive when students report bullying.	55%	35%	0%	0%	10%	20

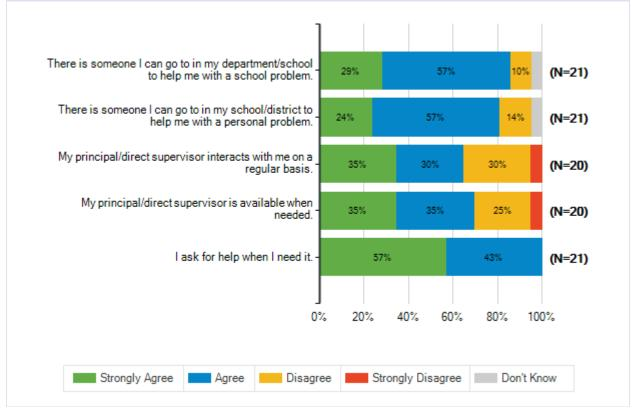


How strongly do you agree or disagree with each of the following statements? Below are statements about how your school operates. As you respond, please think about your experiences this school year. **Strongly** Strongly Total **Agree** Disagree **Don't Know** Disagree **Agree** Responses 5 10 0 1 (a) My instructional materials are in good condition. 20 25% 50% 20% 0% 5% 2 I have the materials I need — 6 11 0 1 (b) such as textbooks, computers 20 30% 10% 0% and visual aids — to 55% 5% effectively teach my classes. 9 10 1 0 0 (c) My school is kept clean. 20 45% 0% 50% 5% 0% This school is well-3 9 5 4 0 maintained, with working air (d) conditioning and heat, 21 14% 43% 24% 19% 0% adequate lighting, and wellkept grounds. My instructional materials are in good condition. -25% 50% 20% (N=20)I have the materials I need - such as textbooks. computers and visual aids - to effectively teach my 30% (N=20)My school is kept clean. -45% 50% (N=20)This school is well-maintained, with working air conditioning and heat, adequate lighting, and - 14% 43% 24% 19% (N=21)well-kept grounds. 0% 20% 40% 60% 80% 100% Agree Strongly Agree Disagree Strongly Disagree Don't Know

How strongly do you agree or disagree with each of the following statements? Below are statements related to faculty relations and support. As you respond, please think about your experiences this school year. **Strongly** Strongly Total Agree Disagree **Don't Know** Disagree **Agree** Responses 10 8 1 1 Collaboration is encouraged (a) among teachers and staff at 21 38% 48% 5% 5% 5% this school. 7 7 2 0 I feel respected and 4 (b) supported by the principal 20 and other administrators at 20% 35% 10% 0% 35% this school. 9 11 1 0 0 I feel respected and (c) supported by other teachers 21 43% 0% 52% 5% 0% at this school. 6 8 6 0 1 (d) I enjoy working at this school. 21 29% 38% 29% 0% 5% Collaboration is encouraged among teachers and staff 38% 48% (N=21)at this school. I feel respected and supported by the principal and 35% (N=20)other administrators at this school. I feel respected and supported by other teachers at 43% (N=21)this school. I enjoy working at this school. 29% 38% 29% (N=21)0% 20% 40% 60% 80% 100% Strongly Agree Agree Disagree Strongly Disagree Don't Know

How strongly do you agree or disagree with each of the following statements? Below are additional statements about staff support. As you respond, please think about your experiences this school year. Strongly Agree Disagree Disagree Disagree Disagree Don't Know Responses

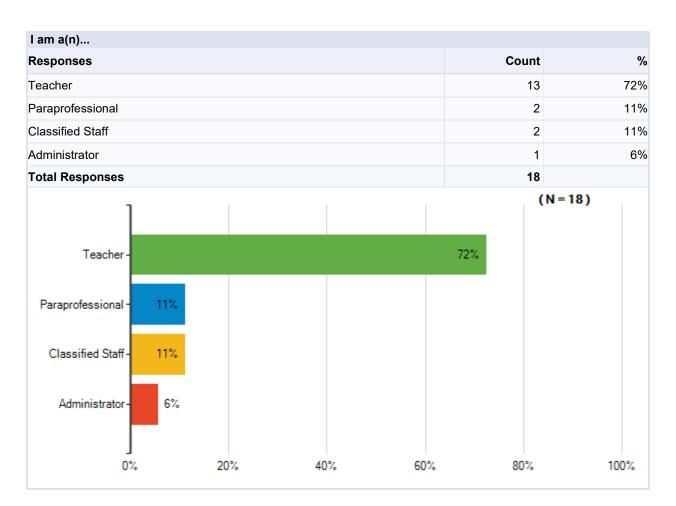
		Strongly Agree	Agree	Disagree	Strongly Disagree	Don't Know	Total Responses
	There is someone I can go to in my department/school to	6	12	2	0	1	
(a)	help me with a school problem.	29%	57%	10%	0%	5%	21
	There is someone I can go to	5	12	3	0	1	
(b)	in my school/district to help me with a personal problem.	24%	57%	14%	0%	5%	21
	My principal/direct supervisor interacts with me on a regular basis.	7	6	6	1	0	
(c)		35%	30%	30%	5%	0%	20
	My principal/direct supervisor	7	7	5	1	0	
(d)	My principal/direct supervisor is available when needed.	35%	35%	25%	5%	0%	20
		12	9	0	0	0	
(e)	I ask for help when I need it.	57%	43%	0%	0%	0%	21



How strongly do you agree or disagree with each of the following statements? Below are additional statements about the professional development you have received throughout your time with Lamar CISD. **Strongly** Strongly Total **Agree** Disagree **Don't Know** Disagree **Agree** Responses 15 0 0 5 LCISD offers quality (a) professional development 21 24% 71% 5% 0% 0% opportunities. I have been provided with professional development 5 16 0 0 0 (b) opportunities and/or training to meet the current 21 24% 76% 0% 0% 0% requirements and expectations of my job. 2 0 0 6 13 I feel prepared to meet the 21 needs of my students. 29% 10% 0% 62% 0% 5 15 0 0 I am provided resources to (d) meet the needs of my 21 24% 71% 5% 0% 0% students. LCISD offers quality professional development 24% 71% (N=21)opportunities. I have been provided with professional development opportunities and/or training to meet the current -24% 76% (N=21)requirements and expectations of my job. I feel prepared to meet the needs of my students. -29% 62% (N=21)I am provided resources to meet the needs of my 24% 71% (N=21)students. 0% 20% 40% 60% 80% 100% Strongly Agree Disagree Strongly Disagree Don't Know Agree

Overall Perceptions of Equity Thinking about Lamar CISD, how strongly do you agree or disagree with each of the following statements? Strongly Strongly **Total** Agree Disagree **Don't Know** Agree Disagree Responses 8 10 3 0 0 All students have equitable (a) access and opportunity to 21 38% 0% 48% 14% 0% succeed. 5 2 5 4 5 The district distributes (b) resources equitably to all 21 24% 19% 24% 24% 10% schools in the district. The district equitably 7 11 2 0 1 represents students and (c) families of diverse 21 33% 52% 10% 0% 5% backgrounds. 8 7 0 2 (d) The district treats students equitably. 21 38% 33% 19% 0% 10% 0 6 8 3 4 Curriculum materials are 21 culturally diverse. 29% 38% 14% 0% 19% All students have equitable access and opportunity to 38% 48% 14% (N=21)succeed. The district distributes resources equitably to all 24% 24% 19% 10% (N=21)schools in the district. The district equitably represents students and 33% 52% (N=21)families of diverse backgrounds. The district treats students equitably. -38% 33% 10% (N=21)Curriculum materials are culturally diverse. -29% 14% 38% 19% (N=21)0% 20% 40% 60% 80% 100% Strongly Agree Agree Disagree Strongly Disagree

Culture and Climate Thinking about your school, how strongly do you agree or disagree with each of the following statements? Strongly Strongly Total Agree Disagree **Don't Know** Agree Disagree Responses School leaders and staff at 8 12 0 0 1 (a) my student's school are welcoming to families of all 21 38% 57% 5% 0% 0% cultures. School leaders and staff at 12 0 0 8 1 my student's school are 21 welcoming to families of all 38% 57% 5% 0% 0% economic backgrounds. School leaders and staff at 8 12 1 0 0 my student's school are welcoming to families of all 21 38% 57% 5% 0% 0% races/ethnicities. School leaders and staff at 8 13 0 0 0 my student's school are 21 welcoming to families of all 38% 62% 0% 0% 0% religions. School leaders and staff at 8 13 0 0 0 my student's school are (e) welcoming to families who 21 38% 62% 0% 0% 0% speak languages other than English. School leaders and staff at my student's school are 38% 57% (N=21)welcoming to families of all cultures. School leaders and staff at my student's school are 38% 57% (N=21)welcoming to families of all economic backgrounds. School leaders and staff at my student's school are 38% 57% (N=21)welcoming to families of all races/ethnicities. School leaders and staff at my student's school are 38% 62% (N=21)welcoming to families of all religions. School leaders and staff at my student's school are welcoming to families who speak languages other than -38% 62% (N=21)English. 0% 20% 40% 60% 80% 100% Strongly Agree Agree Disagree Strongly Disagree Don't Know

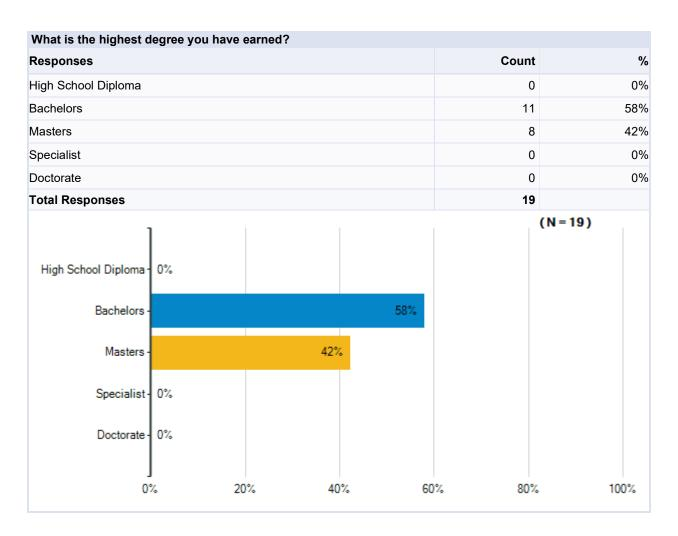


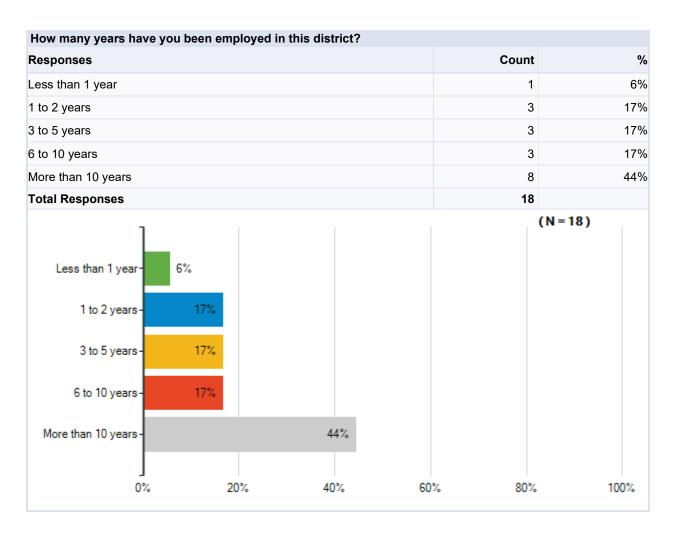
What grade level(s) do you				Count	%
Responses					
Pre-Kindergarten				0	0%
Kindergarten				5	63%
Grade 1				2	25%
Grade 2				2	25%
Grade 3				1	13%
Grade 4				1	13%
Grade 5				2	25%
Grade 6				0	0%
Grade 7				0	0%
Grade 8				0	0%
Grade 9				0	0%
Grade 10				0	0%
Grade 11				0	0%
Grade 12				0	0%
Total Unique Responses				8	
Total Responses				13	
Pre-Kindergarten - 0% Kindergarten - Grade 1 - Grade 2 - Grade 3 - 13% Grade 4 - Grade 5 - Grade 6 - 0% Grade 7 - 0% Grade 8 - 0% Grade 9 - 0% Grade 10 - 0% Grade 11 - 0%			63%	(N =	8)
Grade 12 - 0% 0%	20%	40%	60%	80%	100%

Note: Multiple answers per participant possible. Percentages added may exceed 100 since a participant may select more than one answer for this question.

Responses					Count	%
Language Arts					6	67%
Mathematics					6	67%
Science					7	78%
Social Studies					6	67%
Foreign Languages					0	0%
Art, Music, Other Performing Arts					1	11%
Special Education					0	0%
English Language Learners					3	33%
Physical Education					0	0%
Career/Vocational					0	0%
Not Applicable					0	0%
Other (Please specify)					0	0%
Total Unique Responses					9	
Total Responses					29	
Language Arts - Mathematics -				67% 67%	(N=9)	
Science-					78%	
Social Studies				67%		
Foreign Languages						
Art, Music, Other Performing Arts - Special Education -						
English Language Learners		335				
Physical Education		00.	•			
Career/Vocational	1					
Not Applicable						
	l					
Other (Please specify)	0%					

Note: Multiple answers per participant possible. Percentages added may exceed 100 since a participant may select more than one answer for this question.





Asian 1 Native Hawaiian or Pacific Islander 0 Black or African American 1 Multi-Racial 0 Hispanic or Latino 8	n				A	
Native Hawaiian or Pacific Islander Black or African American Multi-Racial Multi-Racial Milti-Racial Milti-Racial Native Hawaiian or Pacific Islander Black or African American Multi-Racial Multi-Racial Multi-Racial Multi-Racial Mispanic or Latino	Kesponses				Count	9/
Black or African American Multi-Racial O Hispanic or Latino White 5 American Indian and Alaska Native Total Responses 15 (N = 15) Native Hawaiian or Pacific Islander - 0% Multi-Racial - 0% Hispanic or Latino- 53%	Asian				1	7%
Multi-Racial Hispanic or Latino White Somerican Indian and Alaska Native Total Responses 15 (N = 15) Native Hawaiian or Pacific Islander - 0% Black or African American - 7% Multi-Racial - 0% Hispanic or Latino - 53%	Native Hawaiian or Pacific Islander				0	0%
Hispanic or Latino White American Indian and Alaska Native Total Responses 15 (N = 15) Native Hawaiian or Pacific Islander Black or African American Multi-Racial Hispanic or Latino 53%	Black or African American				1	7%
White 5 American Indian and Alaska Native 0 Total Responses 15 Native Hawaiian or Pacific Islander 0% Black or African American-Multi-Racial 0% Hispanic or Latino-53%	Multi-Racial				0	0%
American Indian and Alaska Native Total Responses 15 (N = 15) Native Hawaiian or Pacific Islander - 0% Black or African American - 7% Multi-Racial - 0% Hispanic or Latino - 53%	Hispanic or Latino				8	53%
Total Responses Asian-7% Native Hawaiian or Pacific Islander - 0% Black or African American-7% Multi-Racial-0% Hispanic or Latino-53%	White				5	33%
Asian - 7% Native Hawaiian or Pacific Islander - 0% Black or African American - 7% Multi-Racial - 0% Hispanic or Latino - 53%	American Indian and Alaska Native				0	0%
Asian - 7% Native Hawaiian or Pacific Islander - 0% Black or African American - 7% Multi-Racial - 0% Hispanic or Latino - 53%	Total Responses				15	
American Indian and Alaska Native - 0%	Native Hawaiian or Pacific Islander - Black or African American- Multi-Racial - Hispanic or Latino- White -	0% 7% 0%	33%	53%		